×

Q

Search forums

Rick Jerz's post was updated

Installing and upgrading help Installing and Upgrading Moodle on VPS using cPanel Videos



Yet Another Moodle Install Guide

Tuesday, April 28, 2020, 7:14 AM

Display replies in nested form



Installing and Upgrading Moodle on VPS using cPanel Videos Rick Jerz



I decided to create a new post for this instead of piggybacking off of other posts.

About a month ago, I created a video showing how I would install Moodle on my VPS if I were only to use cPanel, given that your VPS already meets Moodle's minimum requirements. I actually do not use cPanel, I use <u>FTP</u> and SSH. I made this video surrounding some discussion that included Ken's help. Of course, not all VPSs are the same, so what I show in these videos may not work on other VPSs.

Ken asked if I could show how to upgrade a Moodle using only cPanel. I completed this video yesterday.

I am posting both videos in this topic. I am always seeking feedback, and since I produce my own videos, my thoughts are to try to keep these videos updated, based upon your suggestions. Both videos are each under 10 minutes. Some folks already made some suggestions to my first video, which I have already incorporated.

This post can be referenced, as needed. I have noticed a fair number of new folks using various one-step methods, and having problems with the install and upgrading. Perhaps these videos will encourage some folks to avoid the one-step methods. These videos also have "chapters" to help folks refer to a specific point within the video.

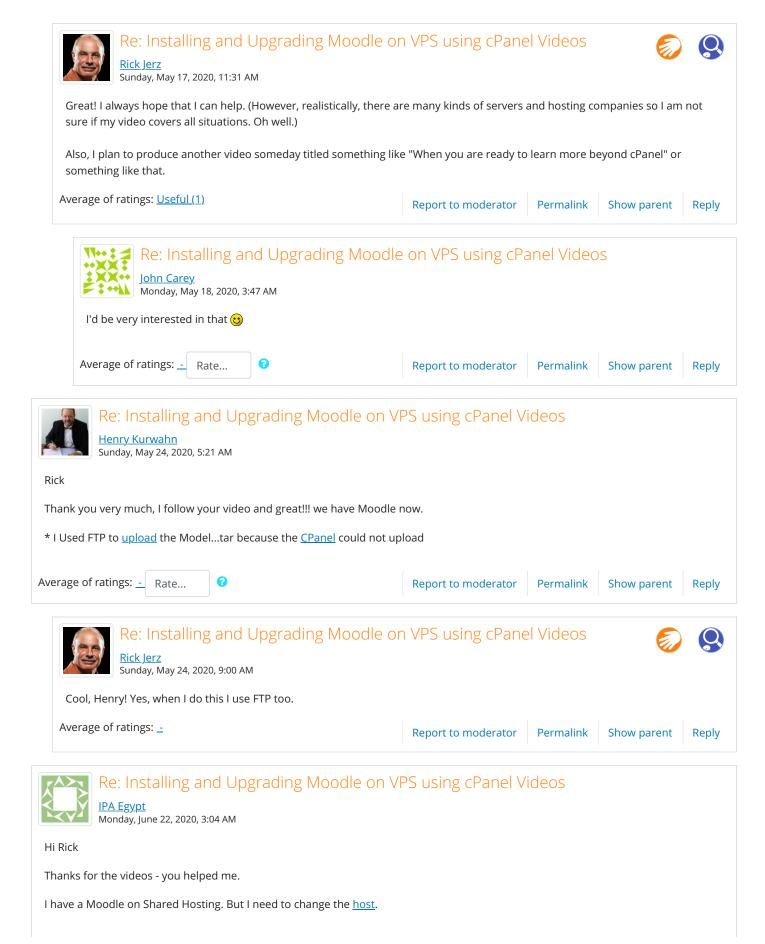
I am also hoping that these videos support some of the generic steps in managing your Moodle, and that people will find the more efficient ways of doing some of these steps. (These videos, for example, do not touch upon the GIT method.)

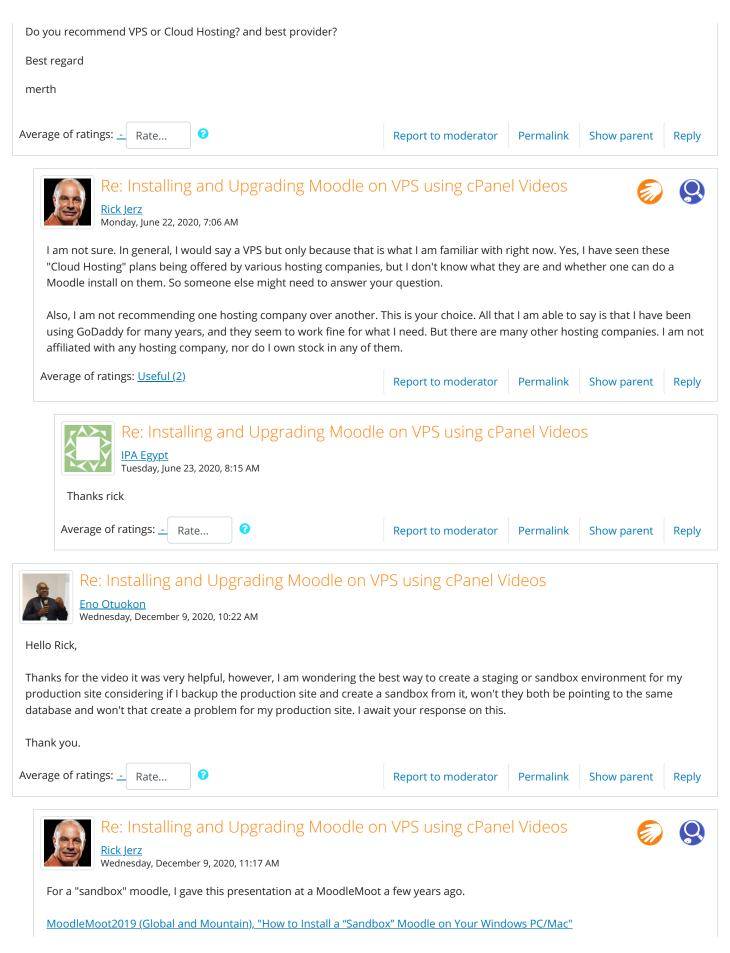
What other videos would be most helpful? For example:

- How to prepare your VPS for Moodle
- How to migrate your Moodle
- How to install Opcache
- How to begin tuning your <u>database</u>
- Some initial Moodle setup tasks

So, here they are.

		Install Moodle on ing cPanel from Rick Jerz	a VPS Us-			
		10:42				
		Upgrade Moodle Using cPanel from Rick Jerz	on a VPS			
		09:39				
Ave	erage of ratings: <u>Useful (7)</u>		Repor	rt to moderator	Permalink	Reply
	Re: Installing and Upgra	ading Moodle on Vi	PS using cPanel V	ídeos		
	Hi Rick					
	Thanks for the videos - I've just used the Upg	grade one and it's great 🙂				
	l can, and will, recommend it to anyone using	g cPanel - just do what Rick	says and all will be well	🙂)		
	Very Best John					
	Average of ratings: Rate 3		Report to moderator	Permalink	Show parent	Reply





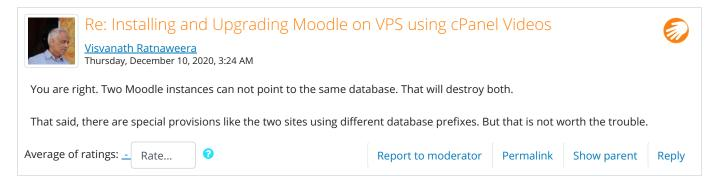
Yes, I somewhat regularly move my production Moodle to my Sandbox. I do this by making copies of my production Moodle database (<u>SQL</u>) and moodledata folders. Then I manually install these (delete old, install new) into my sandbox. Typically, your sandbox Moodle will point to your sandbox's database, not your production Moodle database. The sandbox Moodle is completely separate from your production (unless you know how to connect the two, which I do not know how to do. Yep, perhaps rsync, but I don't do this.)

Average of ratings: _	Report to moderator	Permalink	Show parent	Reply				
Re: Installing and Upgrading Moodle on VPS using cPanel Videos <u>Eno Otuokon</u> Thursday, December 10, 2020, 3:06 AM								
Hello Rick, Thanks for the feedback, this would mean I can create a sandb mymoodlesandbox.com) and run all my update test there with feedback on this scenario. Thank you. Eno Otuokon.	-		•					
Average of ratings:Rate 3	Report to moderator	Permalink	Show parent	Reply				
Re: Installing and Upgrading Moo Rick Jerz Thursday, December 10, 2020, 8:59 AM	dle on VPS using	cPanel Vic	leos 🌍					

Sure, your sandbox can be on your VPS almost identically to how it can be on your local computer. A general recommendation is to use a consistent naming pattern, like what you suggest. You could even install a second moodle in its own folder, such as moodle_exp, make a second database called moodle_exp, and a second moodledata folder, called moodledata_exp. Of course, you can pick whatever names you want. I am just giving you an example. Some of this depends upon how your production moodle is installed (is it in its own folder?) When I do this, my main moodle is in https://mydomainname/moodle, then my experimental moodle is in https://mydomainname/moodle_exp. I wouldn't suggest putting your experimental moodle in your other moodle's folder, or things could get messy. When I do this, no, I do not need a new domain name.

Others here in Moodle.org might be able to provide some other alternatives.

Average of ratings: _	Report to moderator	Permalink	Show parent	Reply



		Eno Otuok	U		oodle on VPS using	g cPanel Video	DS	
	Hello Visv	vanath,						
		or the feedba lexity. Thank		as much it may be a	n issue, hence, having the s	sandbox run on a c	lifferent domain t	o avoid
	Eno Otuo	kon						
	Average of	ratings: <u>-</u>	Rate	0	Report to modera	ator Permalink	Show parent	Reply
Thank	Anand	<u>Karna</u>	and Upgr 9, 2020, 8:16 PM	U	on VPS using cPan	el Videos		
Average	e of ratings:	- Rate	0		Report to modera	ator Permalink	Show parent	Reply
Hi Rick Thank	Dan O' Friday, F	<mark>Reilly</mark> February 5, 202	21, 5:41 PM		On VPS using cPan		oodle 3.10.1 to a r	newer
build. Dan O		ig on a share	ed host servic	e; nevertheless, your	instructions for a VPS upg	rade work the same	e.	
Average	e of ratings:	- Rate	0		Report to modera	ator Permalink	Show parent	Reply
	Re							

Saturday, February 6, 2021, 7:49 AM

Out of curiosity, Dan, are you able to mention where you host your "shared hosting" Moodle?



Re: Installing and Upgrading Moodle on VPS using cPanel Videos Dan O'Reilly

Saturday, February 6, 2021, 9:22 AM

Hi Rick,

> I am setting up a non-production Moodle site on NoSupportLinuxHosting.com. From what I can determine, NoSupportLinuxHosting.com would not be a good host for a production site of Moodle; nonetheless, one can experiment on the service cheaply. I plan to eventually move my site to a production server. So, currently, I am building the Moodle site on a lap top; I transfer the results to NoHost to test out (with no load). And, when I have finished the Moodle build, I will search out a production server to deliver the course. I still have not decided upon the final host service to use.

	Average of ratings:	Rate ?		Report to moderator	Permalink	Show parent	Reply
	Marie Waterhouse Thursday, February 18,	2021, 8:47 AM	oodle on Vl	PS using cPanel Vi	deos		
Rick -	est 'Non-update' i've ever this is incredible support. Irther with updating than	. Thank you. Upgrading N			-	g your instructior	ıs I have
	ver, the site didn't actuall running Moodle 3.8+ (Buil			-	211) Version 2	2020061504.04	
1) ln r	ving your upgrade (secon ny production moodle (ur config.php file was not in	nder public_html) I only h	nad one empty r	noodle folder called 'moo	dle'		
	ownloaded Moodle 3.8+ (added the config.php into	-			us' and addec	l it to my public_l	ntml I
	l created my moodletmp noodle' folder moodle38p						named
usern	wed all the rest of the ins ame. pword) which I got f o updates were triggered	from the config.php file	-			settings (name,	
	-		-		Like I say - eve	en though the sit	e didn't
Averag	e of ratings: Rate	0		Report to moderator	Permalink	Show parent	Reply
	Rick Jerz	ng and Upgrading	, Moodle or	NVPS using cPane	l Videos	6	

Thanks for your comments, Marie. Nope, I can't make a video that covers every way that a Moodle might be installed. So sometimes you have to step back, look at the big picture of what I am doing, and modify my method for your own Moodle.

#1. Typically, the "moodle" folder is not empty. You need to find the location of your production Moodle. Some Moodles are installed in other folders, and some Moodle's are installed right in "public_html" meaning no individual folder. When you go into your current working production Moodle, what do you see in the <u>URL</u>? I see "www.(my domain).com/moodle/." This tells me that my Moodle is in its own folder. What does yours say?

#2. Since your config.php file is right in "public_html" my guess is that that is where your Moodle is installed. In public_html, do you see a bunch of folders, like admin, blocks, enrollment, install, themes, etc. If so, your moodle is not in its own folder.

If you go to cPanel, Filemanger, and then public_html, take a screenshot and post it here.

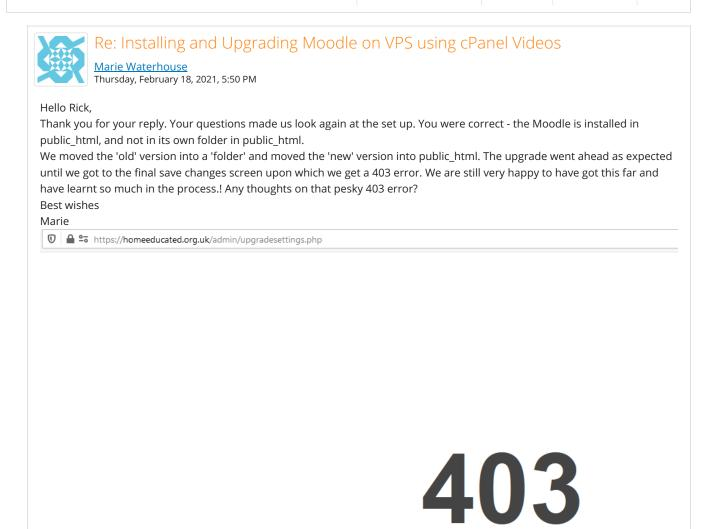
When Moodle is installed in public_html, and not in its own folder in public_html, things can get messy. For example, someone might also have Wordpress in public_html, and other stuff. This is why I prefer putting Moodle into its own folder. Then, all moodle

stuff is in one place, and I can keep my head screwed on correctly when I update.

Average of ratings: Useful (1)

Report to moderator

erator Permalink



Forbidden

Access to this resource on the server is denied!

		using secure layout.	Il name will be displayed in the navigation	bar when attempting a c	quiz or other activity	
New sett	tings - HTTP					
	Ignore reverse proxies		Default: Empty			
	reverseproxyignore					
			everse proxies that append to the X-Forward ubnets of the reverse proxies to be ignored			
New sett	ings - Mobile	authentication				
	QR code access tool_mobile grcodetype	QR code with automatic login	Default: QR code with automatic login			
			obile app users to scan. This can be used to the user in without having to enter their use		here the site is secured	
New sett	tings - Moodle	Net settings				
	/oodleNet integration	Default: No				
			ity to create and manage activities can brow their course. In addition, a user with the cap nto Moodle.			
	dleNet instance name	MoodleNet Central	Default: MoodleNet Central			
tool_moodler	net defaultmoodlenetname		nce available via the activity chooser.			
	MoodleNet URL					
tool_mo	oodlenet defaultmoodlenet	https://moodle.net	Default: https://moodle.net			
	_	The URL of the MoodleNet Instan	ce available via the activity chooser.			
werage of ratings: Rate.	?		Report to moderator	Permalink	Show parent	Reply
						Reply
Re: Insta Leon Stringe Friday, Februar While Rick's sleeping her 1. In the old Moodl 2. Have you still got >admin? 3. Can you see a file 4. Do you have account	alling and U er ary 19, 2021, 3:27 A ere are some th e 3.8 folder is th t the old config e call .htaccess ess to the web s	am nings to check: nere an admin subfo . php , in the old Moc either in public_htr server logs? If you ca	odle on VPS using older? odle 3.8 folder perhaps? Co nl or public_html/admin on see the 403 responses of	cPanel Vic an you tell us v ? can you share	beos States what it says for \$	CFG-
Re: Insta Leon Stringe Friday, Februar While Rick's sleeping her 1. In the old Moodl 2. Have you still got >admin? 3. Can you see a file 4. Do you have account	alling and U er ary 19, 2021, 3:27 A ere are some th e 3.8 folder is th t the old config e call .htaccess ess to the web s	am nings to check: nere an admin subfo . php , in the old Moc either in public_htr server logs? If you ca	odle on VPS using older? odle 3.8 folder perhaps? Co nl or public_html/admin	cPanel Vic an you tell us v ? can you share	beos States what it says for \$	CFG-
Re: Insta Leon Stringe Friday, Februar While Rick's sleeping her 1. In the old Moodl 2. Have you still got >admin? 3. Can you see a file 4. Do you have account	alling and U er ary 19, 2021, 3:27 A ere are some th e 3.8 folder is th t the old config e call .htaccess ess to the web s or logs available	am nings to check: nere an admin subfo . php , in the old Moc either in public_htr server logs? If you ca	odle on VPS using older? odle 3.8 folder perhaps? Co nl or public_html/admin on see the 403 responses of	cPanel Vic an you tell us v ? can you share	beos States what it says for \$	CFG-
Re: Insta Leon Stringe Friday, Februar While Rick's sleeping her 1. In the old Moodl 2. Have you still got >admin? 3. Can you see a file 4. Do you have accord are separate error Average of ratings: Usef Re: In Marie W	alling and U er ary 19, 2021, 3:27 A ere are some th e 3.8 folder is th t the old config e call .htaccess ess to the web s or logs available	AM hings to check: here an admin subfo . php , in the old Moo either in public_htr server logs? If you ca e, do these show any ? Upgrading N	odle on VPS using odler? odle 3.8 folder perhaps? Co nl or public_html/admin in see the 403 responses o rthing at the same time th	CPanel Vic an you tell us v ? can you share at the 403 res Permalink	beos Show parent	CFG- there

config.phpx and copy the old config.php into public_html .

#3 I had to search files for this. I have .htaccess at top level (/home/homeeduc) I have htaccess in my moodle data folder and in various places where I have made old copies and back ups. The only instance of htaccess within

public_html is within a folder we created while we were moving things around. Shall I move this htaccess out of the subfolder public_html/folder and into public_html? #4 I paste server error logs below. At least I think these are the error logs - not confident I am looking at correct thing here.

Thank you so much for your help - really appreciated. Shall I add htaccess file and see if that solves problem? Then try copying saved config file into current (failed) version? Best wishes

Marie

2021-02-19 09:58:43.909244 [INFO] [119275] [185.191.171.1:18624#APVH_homeeducated.org.uk] File not found [/home/homeeduc/public_html/404.shtml]

2021-02-19 09:58:43.909177 [INFO] [119275] [185.191.171.1:18624#APVH_homeeducated.org.uk] File not found [/home/homeeduc/public_html/robots.txt]

2021-02-19 09:40:38.480956 [INFO] [119275] [54.36.148.83:35250:HTTP2-1#APVH_homeeducated.org.uk:443] File not found [/home/homeeduc/public_html/404.shtml]

2021-02-19 09:40:38.480913 [INFO] [119275] [54.36.148.83:35250:HTTP2-1#APVH_homeeducated.org.uk:443] File not found [/home/homeeduc/public_html/robots.txt]

2021-02-19 09:27:58.227995 [INFO] [122736] [86.161.169.247:60800:HTTP2-37#APVH_homeeducated.org.uk:443] File not found [/home/homeeduc/public_html/403.shtml]

2021-02-19 08:57:33.873737 [INFO] [122736] [86.161.169.247:60473:HTTP2-19#APVH_homeeducated.org.uk:443] File not found [/home/homeeduc/public_html/403.shtml]

2021-02-19 08:53:46.303685 [INFO] [122736] [114.119.130.199:11138#APVH_homeeducated.org.uk] File not found [/home/homeeduc/public_html/404.shtml]

2021-02-19 08:53:46.303651 [INFO] [122736] [114.119.130.199:11138#APVH_homeeducated.org.uk] File not found [/home/homeeduc/public_html/robots.txt]

2021-02-19 08:53:23.853798 [INFO] [122736] [81.106.179.209:55576:HTTP2-19#APVH_homeeducated.org.uk:443] File not found [/home/homeeduc/public html/404.shtml]

2021-02-19 08:53:23.853759 [INFO] [122736] [81.106.179.209:55576:HTTP2-19#APVH_homeeducated.org.uk:443] File not found [/home/homeeduc/public_html/admin_moodle]

2021-02-19 08:53:05.209639 [INFO] [122736] [81.106.179.209:55576:HTTP2-15#APVH_homeeducated.org.uk:443] File not found [/home/homeeduc/public html/404.shtml]

2021-02-19 08:53:05.209599 [INFO] [122736] [81.106.179.209:55576:HTTP2-15#APVH_homeeducated.org.uk:443] File not found [/home/homeeduc/public_html/admin_moodle]

2021-02-19 08:44:33.398526 [INFO] [122736] [86.161.169.247:60316:HTTP2-119#APVH_homeeducated.org.uk:443] File not found [/home/homeeduc/public_html/403.shtml]

2021-02-19 08:07:38.831375 [INFO] [122736] [185.191.171.40:5866#APVH_homeeducated.org.uk] File not found [/home/homeeduc/public_html/404.shtml]

2021-02-19 08:07:38.831332 [INFO] [122736] [185.191.171.40:5866#APVH_homeeducated.org.uk] File not found [/home/homeeduc/public_html/robots.txt]

2021-02-19 07:10:58.374579 [INFO] [122736] [5.255.231.187:55392#APVH_homeeducated.org.uk:443] File not found [/home/homeeduc/public html/404.shtml]

2021-02-19 07:10:58.374538 [INFO] [122736] [5.255.231.187:55392#APVH_homeeducated.org.uk:443] File not found [/home/homeeduc/public_html/robots.txt]

2021-02-19 06:42:54.193565 [INFO] [122736] [114.119.142.140:10870#APVH_homeeducated.org.uk] File not found [/home/homeeduc/public_html/404.shtml]

2021-02-19 06:42:54.193528 [INFO] [122736] [114.119.142.140:10870#APVH_homeeducated.org.uk] File not found [/home/homeeduc/public_html/robots.txt]

2021-02-19 06:35:34.937304 [INFO] [122736] [40.77.167.66:64512#APVH_homeeducated.org.uk] File not found [/home/homeeduc/public_html/404.shtml]

2021-02-19 06:35:34.937267 [INFO] [122736] [40.77.167.66:64512#APVH_homeeducated.org.uk] File not found [/home/homeeduc/public_html/robots.txt]

2021-02-19 06:22:02.671205 [INFO] [3053] [54.178.182.46:26853#APVH_homeeducated.org.uk] File not found [/home/homeeduc/public_html/404.shtml]

2021-02-19 06:22:02.671184 [INFO] [3053] [54.178.182.46:26853#APVH_homeeducated.org.uk] File not found [/home/homeeduc/public_html/wp/wp-login.php]

2021-02-19 06:22:02.179892 [INFO] [3053] [54.178.182.46:58741#APVH_homeeducated.org.uk] File not found

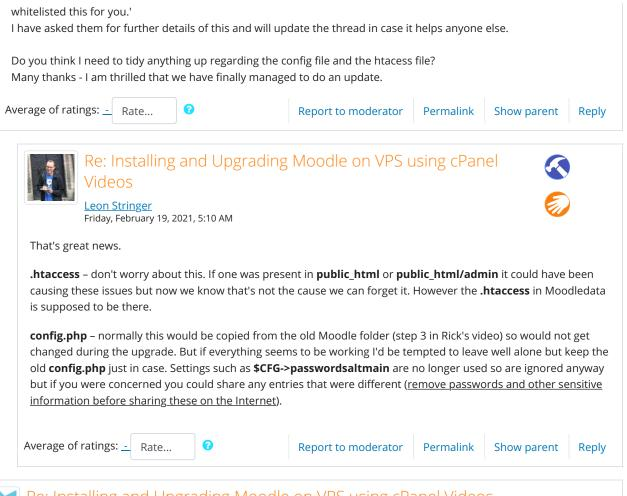
[/home/homeeduc/public_html/404.shtml] 2021-02-19 06:22:02.179850 [INFO] [3053] [54.178.182.46:58741#APVH homeeducated.org.uk] File not found [/home/homeeduc/public_html/blog/wp-login.php] 2021-02-19 06:22:01.695809 [INFO] [3053] [54.178.182.46:17342#APVH_homeeducated.org.uk] File not found [/home/homeeduc/public html/404.shtml] 2021-02-19 06:22:01.695779 [INFO] [3053] [54.178.182.46:17342#APVH_homeeducated.org.uk] File not found [/home/homeeduc/public_html/wordpress/wp-login.php] 2021-02-19 06:22:00.471075 [INFO] [3053] [54.178.182.46:42251#APVH_homeeducated.org.uk] File not found [/home/homeeduc/public html/404.shtml] 2021-02-19 06:22:00.471039 [INFO] [3053] [54.178.182.46:42251#APVH_homeeducated.org.uk] File not found [/home/homeeduc/public_html/wp-login.php] 2021-02-19 06:18:10.728379 [INFO] [3053] [185.191.171.2:22466#APVH_homeeducated.org.uk:443] File not found [/home/homeeduc/public html/404.shtml] 2021-02-19 06:18:10.728353 [INFO] [3053] [185.191.171.2:22466#APVH_homeeducated.org.uk:443] File not found [/home/homeeduc/public_html/robots.txt] 2021-02-19 05:26:05.061014 [INFO] [57543] [95.217.251.235:63738#APVH_homeeducated.org.uk:443] File not found [/home/homeeduc/public html/403.shtml] 2021-02-19 05:03:04.516553 [INFO] [57543] [185.191.171.2:59780#APVH_homeeducated.org.uk:443] File not found [/home/homeeduc/public_html/404.shtml] 2021-02-19 05:03:04.516504 [INFO] [57543] [185.191.171.2:59780#APVH_homeeducated.org.uk:443] File not found [/home/homeeduc/public html/robots.txt] 2021-02-19 04:57:54.370528 [INFO] [57543] [216.18.204.204:23626#APVH_homeeducated.org.uk:443] File not found [/home/homeeduc/public html/404.shtml] 2021-02-19 04:57:54.370450 [INFO] [57543] [216.18.204.204:23626#APVH_homeeducated.org.uk:443] File not found [/home/homeeduc/public_html/robots.txt] 2021-02-19 04:55:10.997821 [INFO] [57543] [216.18.204.204:63152#APVH homeeducated.org.uk] File not found [/home/homeeduc/public_html/404.shtml] 2021-02-19 04:55:10.997767 [INFO] [57543] [216.18.204.204:63152#APVH_homeeducated.org.uk] File not found [/home/homeeduc/public_html/robots.txt] 2021-02-19 04:26:43.859796 [INFO] [40759] [5.255.231.9:34148#APVH homeeducated.org.uk:443] File not found [/home/homeeduc/public html/404.shtml] 2021-02-19 04:26:43.859768 [INFO] [40759] [5.255.231.9:34148#APVH_homeeducated.org.uk:443] File not found [/home/homeeduc/public_html/robots.txt] 2021-02-19 04:05:05.047827 [INFO] [95642] [34.74.20.92:52890#APVH_homeeducated.org.uk] File not found [/home/homeeduc/public html/404.shtml] 2021-02-19 04:05:05.047775 [INFO] [95642] [34.74.20.92:52890#APVH_homeeducated.org.uk] File not found [/home/homeeduc/public html/robots.txt] 2021-02-19 03:56:45.961406 [INFO] [93238] [34.74.20.92:55402#APVH_homeeducated.org.uk:443] File not found [/home/homeeduc/public_html/404.shtml] 2021-02-19 03:56:45.961362 [INFO] [93238] [34.74.20.92:55402#APVH homeeducated.org.uk:443] File not found [/home/homeeduc/public_html/robots.txt] 2021-02-19 03:56:45.263349 [INFO] [93238] [34.74.20.92:54780#APVH_homeeducated.org.uk] File not found [/home/homeeduc/public_html/404.shtml] 2021-02-19 03:56:45.263300 [INFO] [93238] [34.74.20.92:54780#APVH homeeducated.org.uk] File not found [/home/homeeduc/public_html/robots.txt] Average of ratings: _ 2 Permalink Rate... Report to moderator Show parent Reply



Re: Installing and Upgrading Moodle on VPS using cPanel Videos <u>Marie Waterhouse</u> Friday, February 19, 2021, 4:35 AM

Leon - It is now working!

I also raised a helpdesk ticket with my <u>hosting provider</u> and asked them to check for any server side errors. They came back with this 'There was a ModSecurity rule that was being triggered and causing the 403 error. I have now





Re: Installing and Upgrading Moodle on VPS using cPanel Videos Marie Waterhouse

Friday, February 19, 2021, 2:53 AM

Thank you for the guidance above.

#1 - Sorry - I don't see any urls when I go into my current production in cpanel - I don't think I understand you correctly. Should I be looking in cpael for this info or on my website?

#2 -Yes - You are correct - I think this is where it is at. We swapped all the files out of public_html for the new version and managed to get through all the upgrade process except for the final point 'save changes' upon which we get a 403 error. Thank you so much for your help. It feels like we are very close to solving the mystery of upgrades. Best wishes

Marie

+ 🖿 temp trashdir				-	-
PluginTool	Name	Size	Last Modified	Туре	Perm
- Dublic ftp	local	212 bytes	Today, 10:40 PM	httpd/unix-directory	0755
incoming	login	4 KB	Feb 19, 2021, 8:43 AM	httpd/unix-directory	0755
- = public_html	media	70 bytes	Today, 10:28 PM	httpd/unix-directory	0755
+ 🔤 .github + 🚞 .well-known	message	4 KB	Today, 10:28 PM	httpd/unix-directory	0755
+ — .well-known + — admin	message	4 KB	Today, T0:26 Pivi	nupa/unix-airectory	0755
+ analytics	innet mnet	203 bytes	Today, 10:28 PM	httpd/unix-directory	0755
+ auth	mod mod	4 KB	Today, 10:28 PM	httpd/unix-directory	0755
+ 🖿 availability	moodle	10 bytes	Jan 3, 2020, 3:07 PM	httpd/unix-directory	0755
+ 🔤 backup + 🖿 badges	moodle38plus	10 bytes	Today, 10:29 PM	httpd/unix-directory	0777
+ blocks	moodle38plusx	4 KB	Dec 20, 2019, 12:11 PM	httpd/unix-directory	0755
+ 🖿 blog	moodle38plusY	4 KB	Today, 1:18 PM	httpd/unix-directory	0755
+ 🔤 cache + 🖿 calendar	in my	110 bytes	Today, 10:28 PM	httpd/unix-directory	0755
+ cohort	notes	203 bytes	Today, 10:28 PM	httpd/unix-directory	0755
+ 🖿 comment	pix	4 KB	Today, 10:28 PM	httpd/unix-directory	0755
+ 🖿 competency + 🖿 completion	plagiarism	88 bytes	Today, 10:28 PM	httpd/unix-directory	0755
+ contentbank				. ,	
+ 🖿 course	portfolio	222 bytes	Today, 10:28 PM	httpd/unix-directory	0755
+ 🖿 customfield	privacy	91 bytes	Today, 10:28 PM	httpd/unix-directory	0755
+ 🖿 dataformat	e question	4 KB	Today, 10:28 PM	httpd/unix-directory	0755
+ 🖿 enrol	rating	152 bytes	Today. 10:28 PM	httpd/unix-directorv	0755
erage of ratings:Rate	0	Report to moderato	Permalink	Show parent	Re



Re: Installing and Upgrading Moodle on VPS using cPanel Videos

Marie Waterhouse Friday, February 19, 2021, 4:38 AM

Hello Rick - The site is now working and updated. I can't thank you enough for your brilliant videos. I feel for the first time in years that we can actually moove forward with confidence and do upgrades. With regards to the 403 error

I also raised a helpdesk ticket with my hosting provider and asked them to check for any server side errors. They came back with this 'There was a ModSecurity rule that was being triggered and causing the 403 error. I have now whitelisted this for you.'

I have asked them for further details of this and will update the thread in case it helps anyone else.

Thank you so much - I was at the point of ditching MOODLE because we could not do updates. Your help has been brilliant.

Average of ratings: ____ Rate...

Report to moderator

Permalink S

Show parent Reply



Re: Installing and Upgrading Moodle on VPS using cPanel Videos Rick Jerz



Friday, February 19, 2021, 8:36 AM

0

A lot has happened since "I have been sleeping." Good things happen in dreams!!! (Marie, update your profile so that we get a sense of where you are from, and your time zone.)

Okay, you got it figured out. You probably also see the differences between installing Moodle in the root public_html folder and in its own folder.

I would have guessed two things about that 403 error: 1) some files might not have had the correct permissions, or owners, and 2) maybe the file "upgradesettings.php" did not exist? That htaccess file can be a little tricky, especially that it is in public_html. I think that this file is often created by the server, and it is not normally in a "moodle" folder. This is an example for it being hard to say "delete everything in public_html." But when moodle is installed in its own directory, saying "delete the moodle folder" becomes easier.

Whenever you do these upgrades, and as a general suggestion, make sure to backup your moodle, moodledata, and

moodle database before you do anything upgrading.

Another thing to consider is to have an experimental moodle, somewhere, to practice. For example, I have my regular production moodle in its own folder "../public_html/moodle" and then another moodle in another folder "../public_html/moodle_exp." To do this, you have to establish each moodle's own database and moodledata folders, so that your experimental moodle doesn't clobber your production moodle. On your server, where you have your moodle in public_html, this gets a little tricker.

Well, you have had success. Great!

Since this upgrade is fresh in your mind, start planning on upgrading again in a few weeks. Find a time when students are not active in your moodle, and then upgrade. The more that you practice, the easier it gets. (Again, always start with a backup.)

Thanks for helping, Leon. (I am now somewhat awake.)

Average of ratings: <u>-</u>	Report to moderator	Permalink	Show parent	Edit	Delete	Reply

◀ Yet Another Moodle Install Guide

		Jump to			General help 🕨
THE MOODLE PROJECT About Announcements Community forums Get involved Moodle Partners Moodle Partners Moodle Users Association Learn Moodle Moodle Cloud Donate Moodle shop	DOCUMENTATION Moodle 3.10 Browse by language DOWNLOADS Latest release Plugins Moodle app Moodle Desktop	DEMO School Sandbox TRACKER Browse issues Report issue	DEVELOPMENT Dev documentation Roadmap General developer forum Developer credits	TRANSLATION Help translate Moodle Translation forums Translation credits MOODLENET Moodle.net archive	moodle
			n as Rick Jerz (Log out) e Docs for this page		

Moodle™ is a **registered trademark**

Site policy | Contact

Get the mobile app Policies Sive feedback about this software