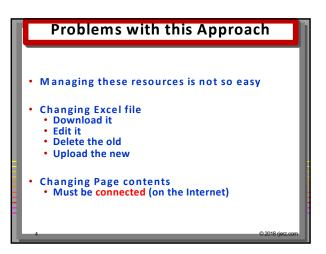



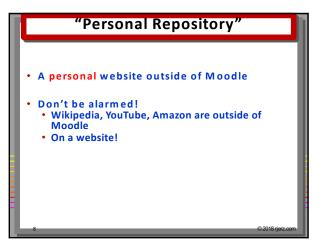
Managing Your Own Resources in Moodle • Example: An Excel file • Example: A "Page" resource




Page 1 Resource Management Easier on my own computer Excellent file and folder management tools Easy naming and rename of files Easy folder management Faster Much more control Page 12018 jerz.com




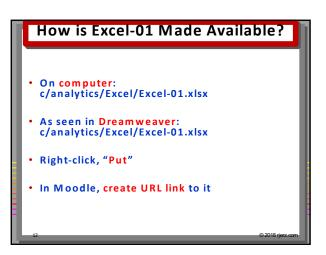
Best of Both Worlds? • Advantage of using one's computer • Off-line editing • Getting computer files into Moodle • Easy to learn • Inexpensive




How? Maybe... Google Docs DropBox MS OneDrive Problem: Need a URL that when clicked, it simply opens No login credentials to get to content A website provides clean URLs that open



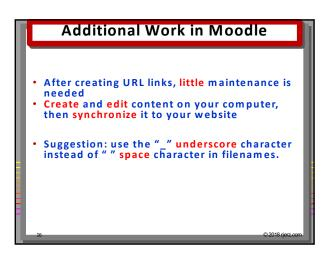




Create Content Web Page and Post in Moodle Create and edit in Dreamweaver "Put" this to my website Create a URL link to it in Moodle



Upfront Work Create the URL links in Moodle On computer C:/My Documents/c/analytics/Excel/Excel-01.xlxs On website https://domain_name/c/analytics/Excel/Excel-01.xlxs



Content is Independent Vou can use your URLs anywhere! Example: MoodleCloud course When editing content, changes are reflected everywhere this content is used! ### Content is used.



